

MONTHLY PRESSING REPORT Apr-2021



LATE SHRI BHARATBHAI VALA PRESIDENT – SAURASHTRA GINNERS ASSOCIATION

We Gujcot Family is deeply saddened by early demise of our great friend and a great leader of our industry who left us for heavenly abode on 7th May 2021. Right from the start of Gujcot Trade Association, Saurashtra Ginners Association under leadership of Shri Bharatbhai Vala has always supported us in every which way we needed them. His contribution to our industry can never be forgotten. He was loved and respected by every member of our cotton trade. He will always remain within our hearts, and prayers.

Our heartfelt condolences to his family and friends. May God rest his soul in peace.



MONTHLY PRESSING REPORT Apr-2021

Summary

- During the month of April Gujarat has pressed 4,86,498 Bales (S-6 4,31,634 Bales, V-797 54,864 Bales), which is equivalent to total 4,63,604 Bales of 170 Kgs. (Shankar 4,11,322 Bales, V-797 52,282 Bales).
- Cumulative Pressing in running bales till 30th April is 88,68,372 Running Bales of Shankar 6 and 1,55,550 Running bales of V-797, Total Pressing 90,23,922 Bales. So, the statistical bales of 170 Kg. is 84,51,037 Bales of Shankar 6 and 1,48,230 Bales of V-797.
- Average pressing per day was 16,217 Running Bales and 15,453 Bales 170 Kg. for 30 days.
- During the month of April Total active ginning factories were 290 (Saurashtra 199, North Gujarat 70, Main Line 14 and Kutch 7).

Report Sponsors:

Click on Sponsor's Logo to visit Sponsor's Website

LDC Louis Dreyfus Company India Pvt. Ltd.





Axita Cotton Limited



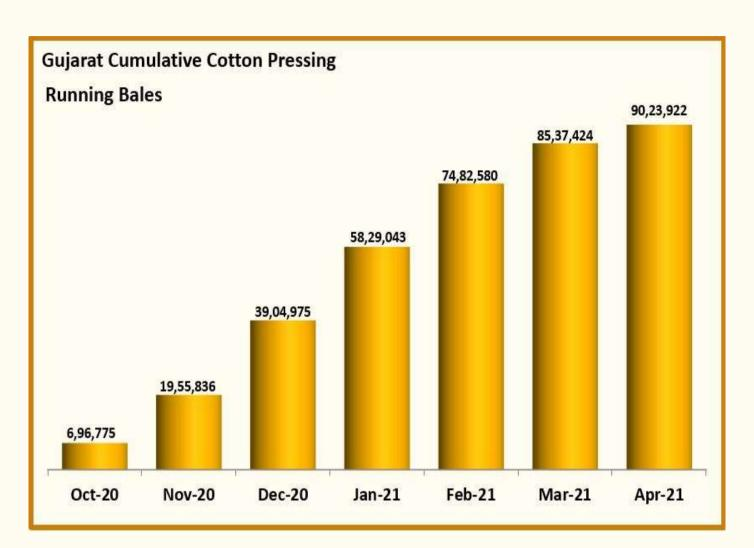
MONTHLY PRESSING REPORT Apr-2021

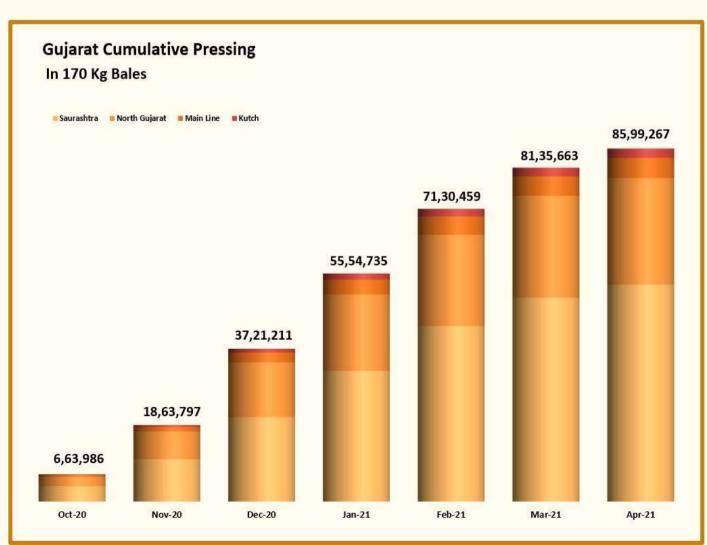
	G	iujcot Tr	ade Ass	ociation				
	Gu	ujarat Pressir	ng Summary	30-Apr-2021				
2020-21	CUMULATIVE PRESSING (IN 170 Kgs)							
	Apr-20	Mar-21	Apr-21	M/M Change (In Bales)	Y/Y Change (In Bales)	Y/Y Change (In %)		
Shankar 6								
Saurashtra	41,24,314	49,60,542	52,82,420	3,21,878	11,58,106	28.08%		
North Gujarat	21,86,260	23,94,782	24,53,469	58,687	2,67,209	12.22%		
Main Line	5,50,509	4,74,091	4,91,244	17,153	-59,265	-10.77%		
Kutch	2,28,906	2,10,300	2,23,904	13,604	-5,002	-2.19%		
Total	70,89,989	80,39,715	84,51,037	4,11,322	13,61,048	19.20%		
V-797	53,794	95,948	1,48,230	52,282	94,436	175.55%		
Total	71,43,783	81,35,663	85,99,267	4,63,604	14,55,484	20.37%		

Pressing in Running Bales							
7000	As On 30-/	Apr-2021 (Cu	mulative)	During Apr 2021 (Monthly)			
Zone	Shankar-6	V 797	Total	Shankar-6	V 797	Total	
Saurashtra	55,43,280	5,250	55,48,530	3,37,773	1,050	3,38,823	
North Gujarat	25,74,628	1,48,200	27,22,828	61,585	53,414	1,14,999	
Main Line	5,15,503		5,15,503	18,000		18,000	
Kutch	2,34,961	2,100	2,37,061	14,276	400	14,676	
Total	88,68,372	1,55,550	90,23,922	4,31,634	54,864	4,86,498	



MONTHLY PRESSING REPORT Apr-2021

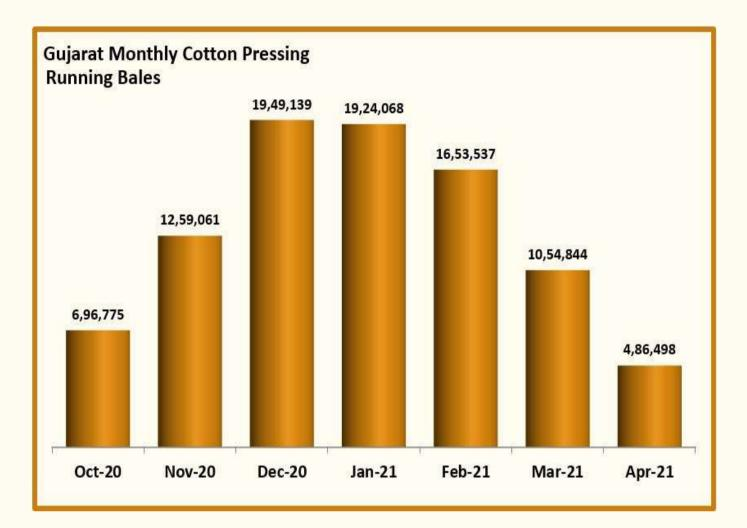


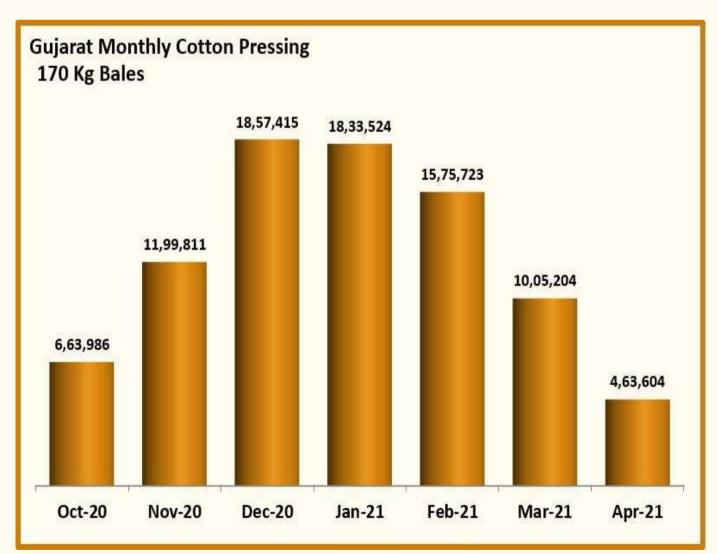


www.gujcot.com



MONTHLY PRESSING REPORT Apr-2021



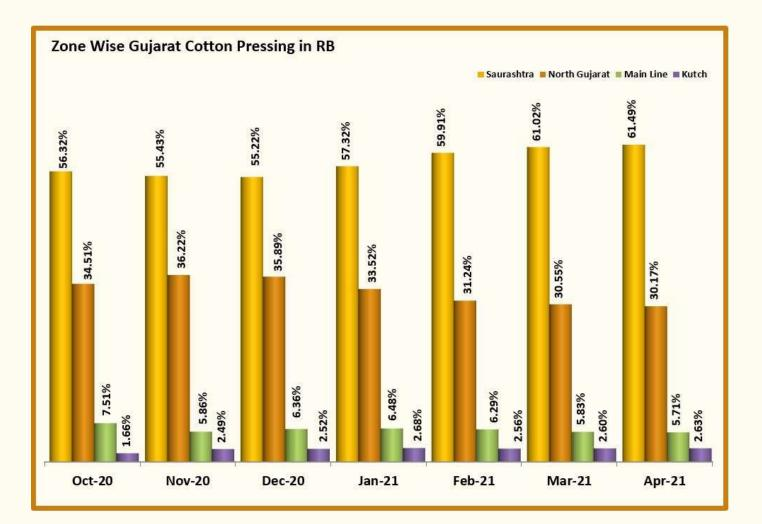


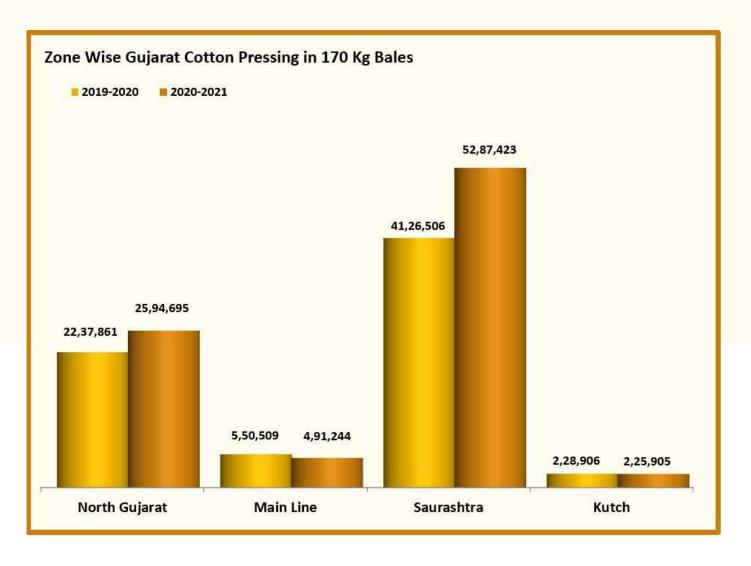
www.gujcot.com



MONTHLY PRESSING REPORT

Apr-2021





LDC Louis Dreyfus Company India Pvt. Ltd.



MONTHLY PRESSING REPORT Apr-2021

Saurashtra						
Station	Apr-20	Mar-21	Apr-21	MoM Change	YoY Change	Fact. In Operation
Amreli	2,24,631	3,03,808	3,28,520	24,712	1,03,889	12
Babra	2,46,500	2,99,000	3,22,000	23,000	75,500	13
Botad	4,33,600	5,68,100	5,88,100	20,000	1,54,500	20
Chotila	96,360	1,15,884	1,26,955	11,071	30,595	3
Chuda	23,500	20,800	20,800		-2,700	
Damnagar	9,000	10,000	10,000		1,000	
Dhasa	4,64,000	4,69,745	4,82,745	13,000	18,745	10
Dhoraji-Upleta	43,600	58,300	60,700	2,400	17,100	2
Dhrangadhra-Halvad	2,07,500	2,74,800	2,88,950	14,150	81,450	5
Gariyadhar	30,500	64,000	66,500	2,500	36,000	3
Gondal	1,68,300	1,97,700	2,20,700	23,000	52,400	9
Jamkandorna	18,700	21,000	21,000		2,300	
Jamnagar-Falla	3,22,083	3,93,250	4,38,590	45,340	1,16,507	19
Jasdan	1,09,500	1,66,700	1,83,000	16,300	73,500	7
Jetpur	36,500	50,000	60,000	10,000	23,500	2
Kuvadava	34,300	31,700	33,200	1,500	-1,100	1
Lakhtar	27,300	19,045	19,445	400	-7,855	1
Limbdi	45,600	48,100	49,750	1,650	4,150	3
Mahuva	1,18,550	1,53,325	1,61,525	8,200	42,975	5
Manavadar	2,04,510	2,74,750	3,05,700	30,950	1,01,190	28
Morbi	1,25,650	1,51,250	1,56,250	5,000	30,600	4
Palitana	22,600	26,000	27,200	1,200	4,600	2
Porbandar	7,500	5,000	5,000		-2,500	
Rajula	43,100	44,100	46,300	2,200	3,200	2
Savarkundala	21,500	35,300	36,000	700	14,500	1
Shapar	1,17,400	1,53,200	1,75,600	22,400	58,200	8
Surendranagar	1,64,000	1,78,000	1,99,000	21,000	35,000	4
Talaja	1,76,900	1,85,050	1,89,550	4,500	12,650	10
Tankara-Neknam	3,47,400	4,10,700	4,27,500	16,800	80,100	12
Targhadi	1,20,700	1,25,300	1,28,300	3,000	7,600	3
Tramba-Sardhar	32,000	38,000	40,500	2,500	8,500	1
Una	63,600	64,300	67,800	3,500	4,200	4
Wankaner	2,23,400	2,53,500	2,61,350	7,850	37,950	5
TOTAL	43,30,284	52,09,707	55,48,530	3,38,823	12,18,246	199

www.gujcot.com



MONTHLY PRESSING REPORT Apr-2021

North Gujarat						
Station	Apr-20	Mar-21	Apr-21	MoM Change	YoY Change	Fact. In Operation
Visnagar	1,42,400	1,27,050	1,30,050	3,000	-12,350	1
Vijapur-Mansa	3,52,871	3,90,852	4,04,952	14,100	52,081	10
Harij	1,89,100	1,80,116	2,02,859	22,743	13,759	14
Radhanpur	39,900	53,800	53,800		13,900	
Idar-Sabarkantha	16,326	13,300	13,300		-3,026	
Idar-Raiya						
Himmatnagar	42,500	57,930	60,548	2,618	18,048	2
Vadali-Sadatpura	8,100	20,700	20,700		12,600	
Khedbrahma						
Kapadwanj	42,000	33,000	33,000		-9,000	
Viramgam	62,619	62,400	75,750	13,350	13,131	12
Kadi	13,10,280	15,40,586	15,82,086	41,500	2,71,806	22
Mandal-Bahucharaji	26,500	27,000	42,010	15,010	15,510	3
Bavla	22,300	15,000	16,000	1,000	-6,300	1
Dholka	32,652	19,650	19,650		-13,002	
Dhandhuka	47,925	58,145	59,823	1,678	11,898	5
Talod	12,900	8,300	8,300		-4,600	
TOTAL	23,48,373	26,07,829	27,22,828	1,14,999	3,74,455	70





MONTHLY PRESSING REPORT Apr-2021

Main Line						
Station	Apr-20	Mar-21	Apr-21	MoM Change	YoY Change	Fact. In Operation
Karjan	80,262	53,744	56,044	2,300	-24,218	1
Dabhoi	11,200	8,000	8,000		-3,200	
Golagamdi	9,000	6,000	6,000		-3,000	
Handod	67,000	52,700	53,700	1,000	-13,300	1
Bodeli	1,26,000	1,17,750	1,24,050	6,300	-1,950	4
Kosindra	33,000	28,600	29,600	1,000	-3,400	1
Pavijetpur	28,100	30,200	30,200		2,100	
Kaledia	1,16,097	1,14,566	1,21,266	6,700	5,169	4
Palej	16,900	15,700	15,700		-1,200	
Bharuch	3,000	4,000	4,000		1,000	
Mandala	13,836	16,300	16,500	200	2,664	1
Nizar	25,000	17,723	17,723		-7,277	
Hansot	5,500	1,300	1,400	100	-4,100	1
Badalpur	21,600	14,500	14,500		-7,100	
Sinor	6,000	1,000	1,400	400	-4,600	1
Olpad	1,200	620	620		-580	
Valiya	14,000	9,300	9,300		-4,700	
Samlaya		5,500	5,500		5,500	
TOTAL	5,77,695	4,97,503	5,15,503	18,000	-62,192	14

	Kutch						
Station	Apr-20	Mar-21	Apr-21	MoM Change	YoY Change	Fact. In Operation	
Abdasa	12,200	16,000	16,000		3,800		
Anjar	1,54,750	1,53,305	1,66,681	13,376	11,931	4	
Bhuj	26,160	8,500	9,300	800	-16,860	1	
Mandvi	36,500	37,700	37,800	100	1,300	1	
Nakhatrana							
Rapar	10,600	6,880	7,280	400	-3,320	1	
TOTAL	2,40,210	2,22,385	2,37,061	14,676	-3,149	7	





MONTHLY PRESSING REPORT Nov-2020

Again Team Gujcot thanks our direct and indirect helpers.

For Data Collection	For Data Verification
We are thankful to	We are thankful to
Shri Manishbhai - Anjar	Shri Jatinbhai - Vijapur
Shri Mukeshbhai Purohit	Shri Sujalbhai
Nileshbhai - Manager SGA	Shri Pravinbhai
Premjibhai - Manavadar	Shri Jagdishbhai Soni
Kalpeshbhai - Manager	Shri Chetanbhai Shree Gita Group - Morbi
Gujcot Trade Association	Shri Kishorbhai - Talaja
	Shri Jayntibhai -Botad

Once again thanks to whole Gujarat Cotton value chain for their co-operation.

For, Gujcot Trade Association Akash Shah [President]

For, Gujcot Trade Association **Ajay Shah** [Secretary]

Report Sponsors:

Click on Sponsor's Logo to visit Sponsor's Website

LDC Louis Dreyfus Company India Pvt. Ltd.





Axita Cotton Limited